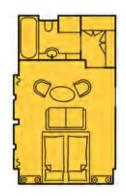
# Cabin Categories of SEA CLOUD II.



#### Luxury owner suites Nº 401 and 402 (Cat. A)

Both approx. 27 m²/290 sq ft owner suites are located on the Lido Deck. Their panorama windows let in a great deal of light and offer stunning views of the sea. The centrepiece of each room is a romantic, four-poster king size bed featuring two separate mattresses (each 99 cm x 209 cm). In addition to specially selected furniture, guests may also make use of four wardrobes, a TV with

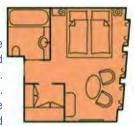


a DVD player (concealed behind a painting above the fireplace), a mini-bar and a safe. In the room's approx. 4,2 m²/45 sq ft marble bathroom, gold-plated taps and inlays offer a nostalgic touch. Both bathrooms feature a bathtub, a separate shower, a marble washbasin and a WC. Owner suite Nº 402 is decorated in shades of orange.



#### Junior suites Nº 303-319 (Cat. B)

All junior suites are located on the Promenade Deck, where you will also find the restaurant, boutique and reception. Each suite is approx. 23 m²/247 sq ft. Elegant rosewood furniture, a grey-white marble fireplace and a queen size bed



(180 cm x 200 cm) with separate single mattresses and a canopy give the room its elegant style. The junior suites feature large panorama windows, a separate seating area, a walk-in closet and a TV/DVD player. Behind one of the beautiful cupboard doors you will find a mini-bar and a safe. The bathrooms (each approx. 3,2  $\rm m^2/34~sq$  ft in size) feature a fitted bathtub, a WC, and a marble washbasin with gold-plated taps.



### De luxe double-bed cabins Nº 301 and 302 (Cat. C)

These two de luxe outside cabins are located on the Promenade Deck. They both feature panorama windows, a separate seating area, a TV with DVD player, a minibar, a wardrobe and a safe. The queen size bed (180 cm x 200 cm) can be separated into two single beds. Approx. 20 m²/204 sq ft in size, these cabins always

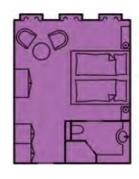


deliver a spacious feel. The approx. 3  $m^2/32$  sq ft bathroom features a WC, a shower and a marble washbasin with gold-plated taps.



#### De luxe double-bed cabins Nº 218-223 (Cat. D)

The six Cat. D de luxe outside cabins are located on the Cabin Deck, where you will also find the ship's hospital, sauna, swim platform and fitness area. Approx. 19 m²/204 sq ft in size, each cabin includes two portholes, a TV/DVD player, a mini-bar, a wardrobe and a safe. The queen size bed (180 cm x 200 cm) can be separated into two single beds.




Stylish furniture and a beautiful seating area give this cabin an extremely comfortable feel. The approx. 3  $m^2/32$  sq ft bathroom with a fitted shower and gold-plated taps includes a WC and a marble washbasin. The cabins are located in the middle of the ship.



#### De luxe double-bed cabins Nº 207-217, 224-231 (Cat. E)

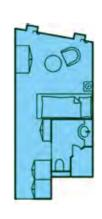
These Cat. E outside cabins are approx. 16 m²/172 sq ft and are also located on the Cabin Deck. The two single beds create a large queen size bed (180 cm x 200 cm). Of course these cabins also feature a TV with a DVD player, a mini-bar, a wardrobe and a safe. A small seating area is situated next to the two portholes, emphasising the room's modern maritime feel. The approx. 3 m²/32 sq ft bathroom includes a shower, a marble washbasin with gold-plated taps and a WC.



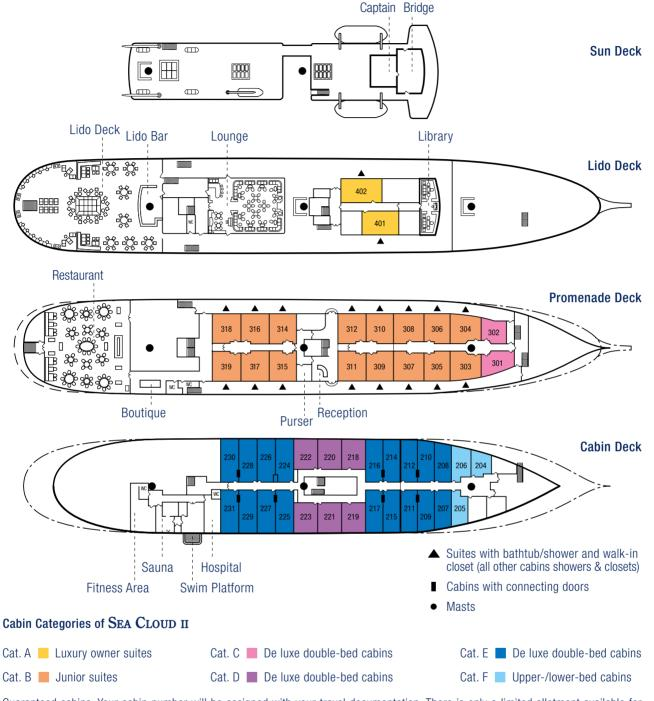


## Upper-/lower-bed cabins Nº 204-206 (Cat. F)


The cabins in this category are still furnished in the traditional windjammer style: with bunk beds (each 90 cm x 200 cm). They are mainly suited to single travellers and are located on the Cabin Deck. These cabins are approximately 12  $\,$  m²/129 sq ft. The approx. 3  $\,$  m²/32 sq ft bathroom features a fitted shower, a WC and a marble washbasin with gold-plated taps. The room's two portholes offer views out to sea. Of course these cabins also feature a TV with a DVD player, a mini-bar, a small seating area, a wardrobe and a safe.



## Deck Plan of SEA CLOUD II.



Guaranteed cabins: Your cabin number will be assigned with your travel documentation. There is only a limited allotment available for these categories.




# Sail Diagram and Technical Data of Sea Cloud II.

- 1 Bowsprit
- 2 Flying Jib
- 3 Fore Topgallant Staysail
- 4 Outer Jib
- 5 Inner Jib
- 6 Fore Topmast Staysail
- 7 Fore Mast
- 8 Fore Royal
- 9 Fore Topgallant
- 10 Fore Upper Topsail

- 1 Fore Lower Topsail
- 12 Fore Course
- 13 Main Royal Staysail
- 14 Main Topgallant Staysail
- 15 Main Topmast Staysail
- 16 Main Mast
- 17 Skv Sail
- 18 Main Royal
- 19 Main Topgallant
- 20 Main Upper Topsail

- 21 Main Lower Topsail
- 22 Main Course
- 23 Mizzen Topgallant Staysail
- 24 Mizzen Topmast Staysail
- 25 Mizzen Mast
- 26 Upper Spanker
- 27 Lower Spanker
- 28 Mizzen Spanker Boom
- 29 Middle Gaff
- 30 Upper Gaff



#### **Technical Data**

- Length overall: 117 m/384 ft
- Beam: 16 m/53 ft
- Draft: 5,40 m/18 ft
- Height of main mast above deck: 57 m/187 ft
- Total sail area: 3.000 m<sup>2</sup>/32,000 sq ft
- Number of sails: 23
- Passengers: max. 94
- Crew: approx. 65

- 47 outside cabins (of those 29 cabins with shower/WC, 16 junior suites with bathtub/WC and 2 luxury owner suites with bathtub and shower/WC) with bathrobes, hair dryer, telephone, adjustable A/C, private safe, TV/DVD, mini-bar
- · Lido deck with bar
- Restaurant (98 seats) with open seating and one sitting
- Lounge, boutique, library with laptop, sauna, fitness area, swim platform
- Hospital
- Flag: Malta
- Year constructed: 2001





